

2024 LIVING WAGE

for the Clayoquot Sound Biosphere Region



amount someone needs to earn to meet their basic expenses in a specific place. The living wage accounts for

The living wage is the hourly

local costs of housing, food, transportation, child care, and health care, providing the "bare bones" necessary to lift someone out of poverty and into an adequate quality of life.

Employer-paid benefits also contribute to the living wage (i.e., higher benefits mean an employee can earn less per hour and still earn a living wage).



increased by \$0.89 since 2023.

It's the **second**

Our living wage has

highest living wage in BC after Whistler. This documents shows the monthly costs and **changes** since last year for a family. All numbers are compiled from local and provincial data.

Region. Our rate of increase is the sixth lowest in BC over 2024,

Is the living wage in the

Clayoquot Sound Biosphere

due to regional investments in affordable housing.



Monthly cost of owning, operating, and maintaining two used vehicles in a rural

Transportation | \$967/mo (\\$14)

community. In the region, families rely on a variety of transportation, such as water taxis or personal boats for everyday activities. The living wage does not capture these costs.



The case for public transit

logistically **replace** a car. If improvements continue, and the living wage could be calculated with only one car, it could be reduced by over \$2 to \$25.29.

cost for a 3-bedroom dwelling, utilities, and insurance. (Source: community survey, Clayoquot Biosphere Trust and Statistics Canada Census data).

Housing | \$2706/mo (↓\$84)

Weighted average monthly rental





Food | \$1323/mo (**↑**\$43)

Monthly cost of healthy eating in each



household type in central Vancouver Island (Source: BC Centre for Disease Control, Island Health). The living wage does not capture additional food cost in our region. Food costs are up to 21% higher than in Port Alberni and only 2 regional communities have grocery stores, meaning many residents must pay to travel to buy healthy food. (Source: 2023 Vital Signs, Clayoquot Biosphere Trust).

Some residents must travel outside their communities

grocery store

Return trip to the

to buy groceries. Sample return trips (Source: 2023 Vital Signs) are:

Opitsaht \$14.00 **Ahousaht** \$60.00

Esowista

\$18.50

Hot Springs Cove \$150.00

Macoah

\$40.00

Living wage demographics

The living wage is based on expenses faced by two parents (working 35 hours/week) with two children ages 4 and 7. This year we piloted calculations for other household types as well. It does not include:

- * credit card and debt payments * retirement savings * post-secondary education * the cost of owning a home * care for relatives
- Non-MSP health costs | \$231/mo (\$48)



for a 7-year-old.

Employer benefits can reduce these costs and decrease the hourly wage

Childcare | \$566/mo (\^\$113)

payable to still be a living wage.

Extended costs not covered by MSP.



Clothing & Footwear |

costs for essential items.

(Source: Market Basket

Measure, Statistics

Canada)

\$168/mo (\s\)8) The estimated monthly






\$194/mo (=)

including tuition, books, and student fees.

(Source: Telus, PC Mobile)

Monthly cost of two cell

phones and home internet



Other expenses | \$1124/mo (\(\frac{1}{2}\)526)

earning the living wage.


expenses, based on two

weeks pay for two parents

a typical range of family social participation costs (such as birthday



presents, modest sport



wage would be reduced to \$25.84.

Median monthly cost of full-time care

for a 4-year-old, and after-school and

full-time care during school holidays

The case for \$10/day daycare

Why do we need a living wage? Work should lift a person out of poverty, not keep them there. Working families that do not earn a living wage may face difficult choices, such as deciding between paying rent and purchasing healthy food. Earning a living wage provides security for

In 2018, the BC government began piloting a \$10/day child care program in which families pay no more than

\$200/month per child in full-time care. If \$10/day child care were implemented universally, our living

families. It helps them avoid severe financial stress, and is associated with better health outcomes for children, families, and their communities.

but by economic and social policies that increase affordability for families (such as housing policies, child care subsidies, and public transit).

A living wage is not only influenced by employers,

How has the living wage changed over time? West coast living wage \$26.51 \$26 O BC minimum wage \$25 \$24 \$23 \$22 \$21.25 \$21 \$20 O \$19.63 \$19 \$19.27 \$18 \$17.40 \$17 \$16 \$15 \$15.20 \$14

\$13.85

2021

2023

2024

and federal subsidies, such as childcare benefits. Learn more at

livingwageforfamilies.ca and compare our region's living wage to other BC communities.

Using a standard

methodology from the

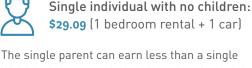
Policy Alternatives. This

Canadian Centre for

allows us to compare

between communities and factor in provincial





\$28.48 (2 bedroom rental + 1 car)

individual because of the child-related subsidies they are eligible to receive. However, these calculations should still be considered "pilot" numbers and we will continue refining the calculations in future years.



2017 2019

\$13

\$12 \$11

O \$10 2015

> Comments, questions & to learn more: clayoquotbiosphere.org info@clayoquotbiosphere.org

f @ in • X

The Clayoquot Sound Biosphere Region's living wage uses the best data available for the communities of Hot Springs Cove, Ahousaht, Opitsaht, Tofino, Ucluelet, Macoah, and

Alberni-Clayoquot Regional District, Area C.

